the future of space conditioning

## Modula Standard Performance

## radiant heating panel







#### Application

Commercial, hospitals, hotels, schools, shops, sports halls, offices, laboratories, food industry etc.

#### Installation

Ceiling integrated Free hanging


#### Capacity

167 BTU/hr/ft² @ 99 dTF

#### Features

Smooth finish Technology proven of 50 years Low construction depth High capacity Cost effective Simple to install





## Introduction

## How does ceiling heating work?

If hot air rises, why and how can a 'Radiator' on the ceiling be effective? - This is most people's reaction to the idea of utilizing a Radiant Ceiling heating panel system.

The basic way to explain on how such a system works is to compare the principle of our own 'Sun' - when you stand in direct sunlight you feel an almost immediate increase in temperature, this is due to the radiant energy that is transferred direct from the 'Suns' rays warming your skin.

A radiant ceiling heating panel system works on the same principle - it transfers a large proportion of its heating energy via radiation (typically up to 60% of panels overall heat output) direct to all and any of an areas surface it 'sees', traveling in much the same way as light is distributed and reflected in an area.

It is due to this 'reflection' and the constant radiation exchange between all room surfaces continuously striving to level out that ensures a very even temperature spread throughout an area.

Additionally this same radiant effect ensures that all room surfaces are heated to a higher temperature when compared to a conventional heating system. This means that a comfortable indoor climate temperature can be achieved with lower air temperatures than realized with a convective heating system - potentially up to 5-6°F lower. The net result of this is a reduction in the heat loads and energy consumption in any area that utilizes a radiant ceiling heating panel system.



## Description

Modula is an unobtrusive modular heating cassette. The cassettes are manufactured from 20 gauge smooth-faced steel panels and are designed to be integrated within a standard "%" exposed grid ceiling system. Copper pipes are expanded under pressure into extruded aluminum pipe seats to give high metal-to-metal contact and the pipe seats are then securely fixed to the rear of the steel panels. Consequently, the arrangement delivers excellent heat transfer characteristics. Panels are insulated with 1" thick class 'O' foil wrapped mineral wool insulation 16 lb/ft³ density. The technology employed in the construction of the cassette results in very high heating capacity at low water mass flow rates.

Modula has been specifically developed for use in schools and healthcare environments where a smooth faced simple-to-install panel width with high heating capacity is the preferred solution.

#### Standard Features

- Modular system to fit into 2ft exposed grid ceiling.
- Modular nominal lengths; 2ft, 4ft, 6ft, 8ft, 10ft.
- Panel depth 1' 1/2".
- Smooth faced, unobtrusive design.
- 167 BTU/hr/ft<sup>2</sup> @ 99 dtK room (mwt room temp).
- Standard polyester finish White RAL 9010 (25% gloss).

water connections: %6" (15mm) OD Copper, to EN12449/EN127352

weight: less than 3.6 lb/ft2 per section

#### **Connection Possibilities**

water; vertical, same end for flow and return. Alternative options available upon request.

#### Maintenance

The unit has no moving parts, and therefore maintenance requirement is limited to periodic cleaning of the surface of the panel with a soapy sponge and drying with a cotton towel.

#### Installation

Standard fixing arrangement from the structural soffit using rigid or flexible wire hangers (supplied by others), suspended via pre punched keyhole slots.

For simplicity and flexibility we recommend that flexible stainless steel braided EPDM hoses (supplied by others) are

## **Function**

With an output of 167 BTU/hr/ft2 at 99 dTF. Modula is one of the most efficient smooth - faced radiant heating panels currently available.

The secret to Modula's outstanding performance lies in its unique method of expanding the water-carrying copper pipes within the heat radiating aluminum extrusions. The extrusions are then mechanically bonded to the aluminum panel face using a heat transfer adhesive. Due to the high metal-to-metal contact between the copper waterways and extrusions and the fact that the aluminum pipe seats are fully bonded to the panel face, the energy transport between the pipe and panel face is extremely efficient.

The manufacture of Modula is semi-automated in our purpose-built facility; consequently panels can be produced to very high tolerances. Furthermore, the processes employed and the standardized design means that the cost of Modula remains highly competitive.

Modula is so simple to install that it is most often fitted by the ceiling installer.

## Design

Dimensions: Modula is available in two widths, as standard - 2ft and 1ft. The dimensions are reduced (minus ¾" on length and width) so that panels can be integrated within a traditional suspended ceiling using exposed T-bars (2ft wide) on a 2ft x 2ft grid module. The depth of the Modula panel is just 1'¾".

Lengths: Modula is produced in module lengths of 2ft, 4ft, 6ft, 8ft and 10ft as standard; non-standard lengths are available upon request.


Water connection: Modula is available with two different connection configurations (C and D) please see page 7 for further details.

*Surface finish:* Modula is polyester coated as standard in RAL 9010, gloss value 25%, emissivity 0.94.

*Insulation:* Modula is supplied with integrated 1" thick 16 lb/ft³ class 'O' foil wrapped mineral wool insulation within the panels returned flanges.

## Application

Modula is particularly suited for use in hospitals, schools, shops and offices; in fact wherever there is a need for a high-output radiant heating panel which is simple to install, easy to keep clean and comes at a very competitive price. Modula is the perfect solution for integration with an exposed grid ceiling system, but is equally suited to free hanging applications. The panel can also be adapted to suit surface mounted applications.





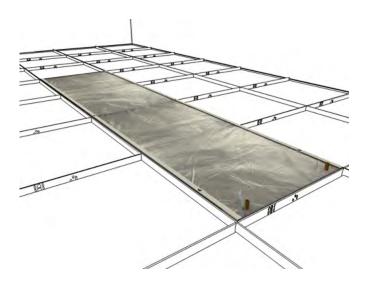


## Installation

The Modula panels are designed to be fixed directly back to the structural soffit. Panels are supplied with pre-punched keyhole slots which are suitable for suspension using rigid or flexible wire hanging systems (by others). Four holes are required for each heating panel up to 6ft long, each positioned no more than 7 % in from each end. Panels 6ft long or over require 6 No. fixings.

It should be remembered that the ceiling system "main runners" must be designed to run either side of the Modula panel and parallel to its long sides. Ceiling system "cross noggin" bayonets must be capable of being bent back so as not to clash with the Modula panel.

For simplicity and flexibility we recommend that flexible stainless steel braided EPDM hoses (supplied by others) are used to connect the Modula panel.

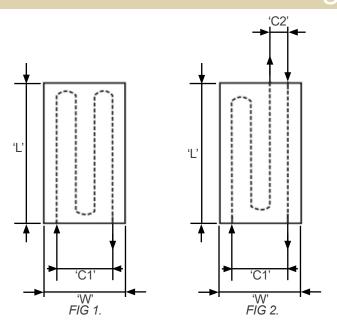




## Heating Effect

		ΔtK (Mean water Temperature less room temperature (°F))								
Panel Dimensions		87	90	94	98	99	101	105	108	112
Width (ft)	Length (ft)	Q' (BTU/hr)	Q' (BTU/hr)	Q' (BTU/hr)	Q' (BTU/hr)	Q' (BTU/hr)	Q' (BTU/hr)	Q' (BTU/hr)	Q' (BTU/hr)	Q' (BTU/hr
1	2	276	290	304	317	324	331	345	358	372
1	4	549	577	604	635	648	662	689	717	744
1	6	826	867	908	949	969	993	1034	1075	1119
1	8	1102	1157	1211	1266	1293	1320	1379	1433	1491
1	10	1379	1447	1515	1583	1617	1651	1723	1791	1863
2	2	549	577	604	635	648	662	689	717	744
2	4	1102	1157	1211	1266	1293	1320	1379	1433	1491
2	6	1651	1733	1815	1901	1942	1982	2068	2150	2235
2	8	2204	2313	2423	2532	2586	2644	2757	2866	2982
2	10	2754	2890	3027	3166	3235	3303	3443	3586	3726
3	2	826	867	908	949	969	993	1034	1075	1119
3	4	1651	1733	1815	1901	1942	1982	2068	2150	2235
3	6	2481	2603	2726	2849	2911	2975	3098	3228	3354
3	8	3306	3470	3634	3798	3883	3965	4132	4303	4470
3	10	4132	4337	4545	4750	4852	4958	5166	5378	5589
Above stated radiant outputs based on 180°F Flow and 160°F return with a room temperature of 71°F.										

## Manifold, Coupling & Connection Arrangement



Coupling Type	C4	D4	
Pipe Configuration	FIG 1.	FIG 2.	
Length 'L'	M -5/6"	M -5/16"	
Width 'W'	2ft	2ft	
Con. Centre 1 'C1'	17' <sup>3</sup> ⁄⁄3"	17' <sup>3</sup> ⁄4"	
Con. Centre <sup>2</sup> 'C <sup>2</sup> '	N/A	5' 💅	
Water Content (per tube)	0.006 US Gal/ft	0.006 US Gal/ft	
Panel Weight (Dry)	6.7 lb/ft	6.7 lb/ft	
Minimum Flow Rate*	0.192 gpm	0.192 gpm	
Maximum Flow Rate**	1.744 gpm	1.744 gpm	
Thermal Expansion***	0.0192 in/ft		


**Note:** All flow and return connections manifolds are ½" OD vertical.

# Width & Depth ft/inches

Modula is manufactured in standard module lengths (L) from 2ft, up to 10ft. Actual dimensions are less % to fit into standard T-bars. All panels are manufactured to a dimensional tolerance of %.

1ft/2ft/3ft (W)

## Length ft/inches



Modula is manufactured in standard module lengths (L) from 2ft, up to 10ft. Actual dimensions are less \*/" to fit into standard T-bars. All panels are manufactured to a dimensional tolerance of \*/-".

<sup>\* @ 168.8°</sup>F MWT

<sup>\*\* (3.3</sup> ft/s) with  $\Delta P = 3.2$  ft H<sup>2</sup>O (10ft long panel)

<sup>\*\*\* @ 131°</sup>F Above Ambient

## **Testing Protocols**

Maximum working pressure	126 PSI	
Maximum test pressure	188 PSI	
Classification category	SEP	
Pressure equipment directive 97/23/EC		

## **Extrusion Specification**

Section tolerances	BS 1474		
Chemical properties	BS 1472		
Heat treatment	BS 1490		

#### Thermal Insulation

Modula panels are supplied with integrated 1" thick 16 lb/ft3 class 'O' foil wrapped mineral wool insulation within the panels returned flanges.



### Copper Pipe Specification

The copper pipe used in the manufacture of the Modula heating panel is compatible with the European Standard for Copper Tubes EN12449/EN12735-2. The dimensional specification are as follows;

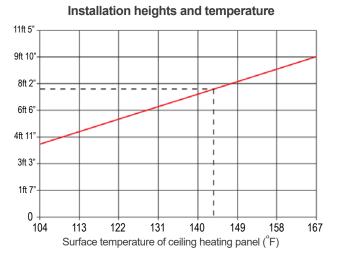
Outside Diameter (D): %6" (15mm ± 0,04mm) Wall Thickness (T): 1/64" (0.38mm)

Note: Modula radiant panels come supplied with brass compression straight couplers (supplied loose for fitment on site by others) for use between the %6"

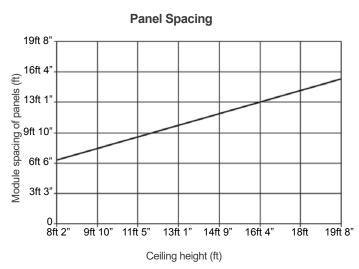
OD copper tails on the Modula radiant

panel product and ½" (nominal) site copper pipework – outside diameter of site copper pipe assumed to be 0.625 (i.e Type K, Type L or Type M ½" nominal copper tube) (Subject to availability).

## Modula Dimension Guidelines



Guide to lowest installation height for the ceiling heater with radiant temperature asymmetry of 41°F. Assumes panel installation adjacent to cold wall/window.



Recommended spacings between heating panels (centre-to-centre).



## FTF GROUP®

## **American Office**

FTF Group Climate 1501 Broadway, Times Square 12th Floor New York NY 10036 United States of America

tel: +00 1 646 571 2151 fax: +00 1 646 571 2001 sales@ftfgroup.us www.ftfgroup.us

## **UK Head Office**

Riverside Road Pride Park Derby DE24 8HY

tel: +44 0 1332 295 678 fax: +44 0 1332 381 054 sales@frenger.co.uk www.frenger.co.uk

## **Australian Office**

Level 20 Tower 2 201 Sussex Street Sydney NSW 2000 Australia

tel: +61 2 9006 1147 fax: +61 2 9006 1010 sales@frenger.com.au www.frenger.com.au

FTF Group Climate is a wholly owned subsidiary of the **FTF Group Ltd.**Registered No. 646 6229 20

www.FTFgroup.us